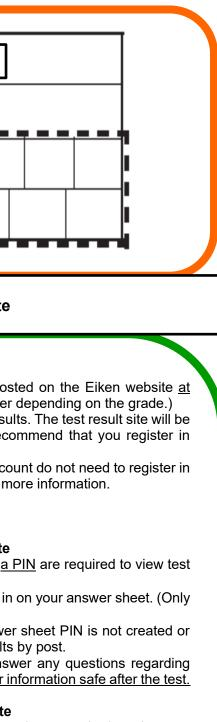
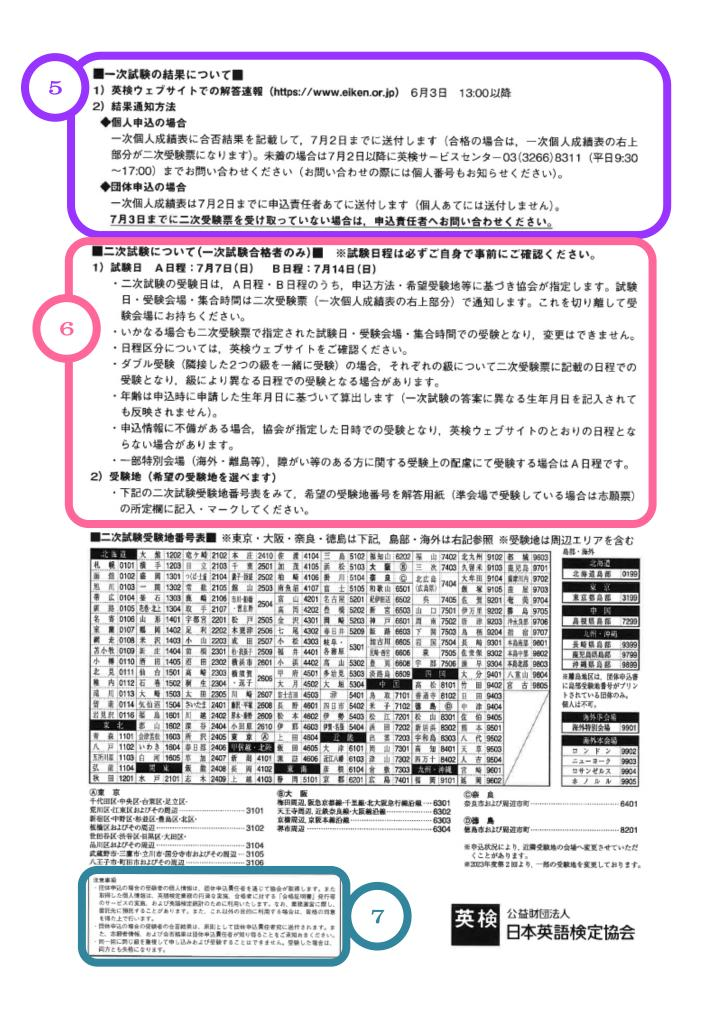


including posting on the Internet, without prior written consent from the Eiken Foundation of Japan.

Use a writing implement to tear open the seal.

*Fill in the below only if you are taking the test at your school (or other 3 group test site) or as a group. Class Year in school Name Examinee Number **PIN Number** Posting of Test Results on the Eiken Website 4 Test results for the first-stage examination will be posted on the Eiken website at 2:00 pm on June 24 (Mon). (The posting time will differ depending on the grade.) A Lifelong Learner Account is required to view test results. The test result site will be congested on the day results are posted, so we recommend that you register in advance. Note: Those who already have a Lifelong Learner Account do not need to register in advance. Please refer to the Eiken website for more information. https://www.eiken.or.jp/eiken/result/lifelong-learner/ For those who will take the test at a group test site A Lifelong Learner Account, Examinee Number, and a PIN are required to view test results. The PIN number is the six-digit number that you fill in on your answer sheet. (Only six-digit numbers are valid) Note: The service will not be available if the answer sheet PIN is not created or filled in. Please wait to receive the test results by post. Note: The Eiken Foundation of Japan cannot answer any questions regarding Examinee Number or PIN. Please keep your information safe after the test. For those who will take the test at a public test site A Lifelong Learner Account, EIKEN ID, and a password are required to view test results. ♦ Your EIKEN ID is listed on your identity verification slip. ♦ Your password is listed on your identity verification slip. For those who apply online, your EIKEN ID and password will also be listed on your application completion email. Note: Your identification verification will also be used in the second-stage test. Please keep it safe after the test.





About the First-Stage Test Results

- 1) Answers will be posted on the Eiken website (http://www.eiken.or.jp). Answers will be available after 1:00 pm on June 3.
- 2) Result Notification Method
- ♦ For examinees who will take the test at a public test site designated by the Eiken Foundation of Japan

The results will be indicated on the examinee pass/fail notification, posted by July 2. (For examinees who pass, the upper right hand section of the first-stage pass/fail notification will be the second-stage admission ticket.) If you do not receive your results by this date, please contact the Eiken Service Center at 03-3266-8311 (9:30 am-5:00 pm weekdays) after July 2. (Please provide your Examinee Number).

•For examinees who will take the test at a group test site Notification of first-stage pass/fail will be posted to the person in charge of test applications (the school teacher or person who filed the group application) by July 2. (Results will not be posted to individual examinees.)

If you have not received your second-stage admission ticket by July 3, please contact the person in charge of test applications.

6

About the Second-Stage Test (for those who passed the first-stage test)

Note: Please make sure you check your test dates in advance.

1) Test Date: Test date A: July7 (Sun); Test date B: July 14 (Sun)

- Your test date for the second-stage test will be determined by the Eiken Foundation of Japan based on your application method and desired test site. You will be notified of your test date, test site, and appointed time on your second-stage test admission ticket (upper-right section of first-stage score report). Please detach this ticket and bring it with you to the test site.
- No matter the circumstances, your test date, test site, and appointed time will be as printed on the second-stage test admission ticket. Changes cannot be made.
- For details on how test dates are determined, please check the Eiken website.
- For double examinations (taking tests of two different grades in succession), the second-stage test dates for each grade will be as printed on the corresponding second-stage test admission ticket. Please note that you may be required to take the second-stage tests for different grades on different days.
- Your age is calculated based on the date of birth entered when applying (if you write a different date of birth on the answer sheet of the first-stage test, it will not be used).
- If there was a mistake with your application details, your test date may not follow exactly the information stated on the Eiken website.
- For examinees taking the second-stage test at some special test sites (overseas/isolated islands) or with testing accommodations for persons with disabilities, the test will be held on test date A.

5

2) Test Location (You may select your desired location.)

• Find the number of your desired second-stage test location from the chart below and fill in the ovals designated for the location number on your answer sheet (or application form for examinees taking the test at a group test site).

Notice

7

 In the case of group applications, examinees' private information is acquired by the Eiken Foundation of Japan from the person who filed the group application. Acquired private information will be used for implementing the smooth operation of English certification tests, providing services to those who pass the tests, such as issuing certificates, or for statistical purposes. Some operations may be outsourced. Private information will not be used for other purposes without agreement from examinees.

• The test results for a group application will normally be posted to the person who filed the application. Please note that the person who filed the application will know the examinees' information and results.

• An examinee is not permitted to take multiple tests of the same grade in one test period. If such a case occurs, both tests will be considered invalid.

問題指示文

Grade Pre-2 → 筆記試験は次のページから始まります。



次の(1)から(15)までの()に入れるのに最も適切なものを 1, 2, 3, 4 の中から一つ選び,その番号を解答用紙の所定欄にマークしなさい。

Grade Pre-2



次の四つの会話文を完成させるために, (16) から(20) に入るものとして最も 適切なものを1,2,3,4の中から一つ選び,その番号を解答用紙の所定欄 にマークしなさい。

Grade Pre-2



次の英文を読み,その文意にそって(21)と(22)の()に入れるのに 最も適切なものを 1, 2, 3, 4 の中から一つ選び,その番号を解答用紙の 所定欄にマークしなさい。

Grade Pre-2



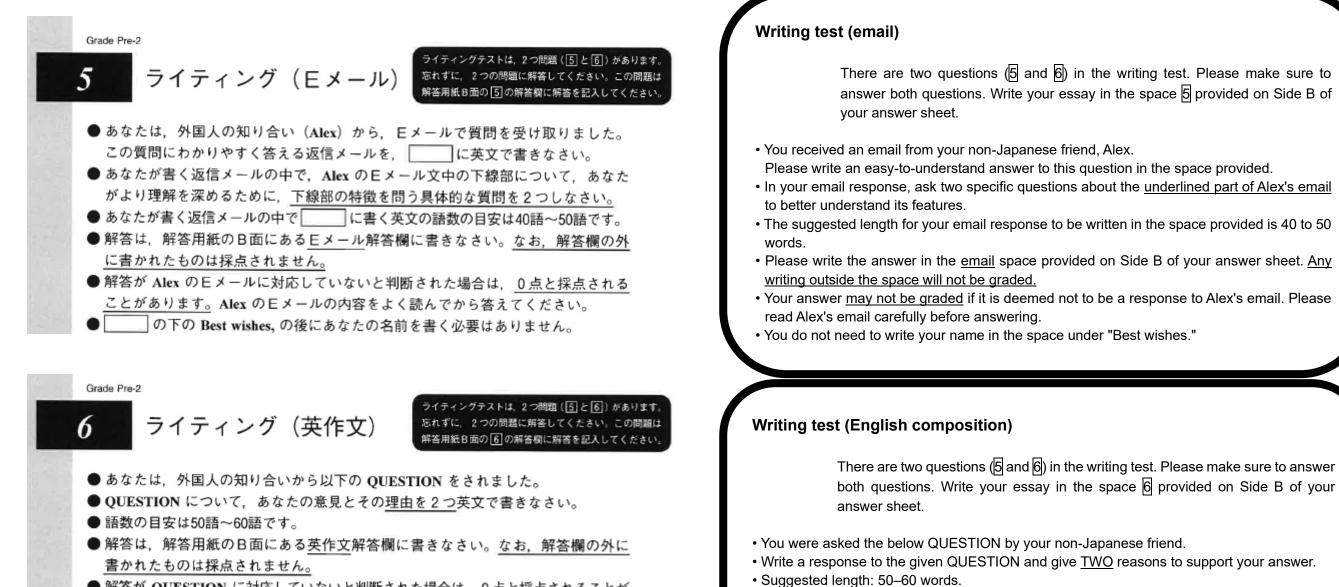
次の英文 **月**, **B**の内容に関して, (23) から(29) までの質問に対して最 も適切なもの, または文を完成させるのに最も適切なものを **1**, **2**, **3**, **4** の中から一つ選び, その番号を解答用紙の所定欄にマークしなさい。 Complete *(1)* through *(15)* by choosing the best answer from among the four choices. Then, on your answer sheet, find the number of the question and mark your answer.

Complete the following four conversations *(16)* through *(20)* by choosing the best answer from among the four choices. Then, on your answer sheet, find the number of the question and mark your answer.

Read the following English passage and choose the best word or phrase from among the four choices for *(21)* and *(22)*. Then, on your answer sheet, find the number of the question and mark your answer.

Read each English passage A and B, and complete (23) through (29) by choosing the best answer or completing the sentences from among the four choices. Then, on your answer sheet, find the number of the question and mark your answer.

Start from the next page.



● 解答が QUESTION に対応していないと判断された場合は、0点と採点されることが <u>あります。QUESTION</u>をよく読んでから答えてください。

- Please write the answer in the composition space provided on Side B of your answer sheet. Any writing outside the space will not be graded.
- Your answer may not be graded if it is deemed not to be a response to the QUESTION. Please read the QUESTION carefully before answering.

Listening Test

準2級リスニングテストについて

①このリスニングテストには、第1部から第3部まであります。

★英文はすべて一度しか読まれません。

Grade Pre-2

第1部……対話を聞き、その最後の文に対する応答として最も適切なものを、放送される 1,2,3の中から一つ選びなさい。

第2部……対話を聞き、その質問に対して最も適切なものを1,2,3,4の中から一つ選びなさい。 第3部……英文を聞き、その質問に対して最も適切なものを1,2,3,4の中から一つ選びなさい。

❷No. 30のあと、10秒すると試験終了の合図がありますので、筆記用具を置いてください。







Grade Pre-2 Listening Test • There are three parts to this listening test. ★The passage will only be read once. Part 1: Listen to the dialogue and then choose the best answer for the final sentence of the dialogue from among the three given choices over audio after the dialog. Part 2: Listen to the dialogue and then choose the best answer for the question from among the four choices. Part 3: Listen to the passage and then choose the best answer for the question from among the four choices. Put down your pencil at that time. Part 1 Questions No. 1 to No. 10 (the choices for each question will be given over audio.) Part 2

Part 3

2 Ten seconds after question *No.* 30, you will hear an announcement that the test has ended.